DATA SHEET. Model: TL-150P-3.

Self-contained emergency luminaire with maintained and non-maintained functioning mode of the Tabled Series.





Description

Self-contained emergency luminaire for surface mounting, recessed mounting through a spring kit or flush mounting through a flushing frame.

Illumination by means of an extra-flat LED tablet which is adjustable in 7 different angles. Breakthrough design with transparent, soft opal (-8%) or strong opal (-30%) diffuser.

Technical characteristics

40 x LED White 5,700 K Lamp in emergency 40 x LED White 5,700 K Lamp in maintained

Flux in emergency 157 lm 165 lm Flux in maintained Charge indicator LED 1 x LED green

Autonomy

Supply voltage 230 Vc.a. - 50 Hz $0 \div 40^{\circ}C$

Operation temperature Mains power maintained 4.3 W Mains power emergency 2.0 W

Battery

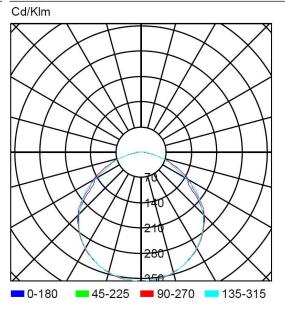
Ni-Cd (HT) 4.8 V – 1.5 Ah Remote controllable Yes (TL-300)

IP44 - IK04 **Protection rating Electrical insulation** Class II

Applicable legislation CE marking (93/68/CEE):

> 2014/35/EU 2014/30/EU 2011/65/EU

Photometric curve



DATA SHEET. Model: TL-150P-3 _ Rev. 01 (March 2024)



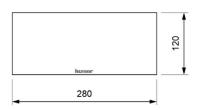


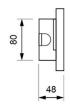


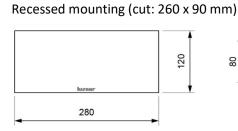


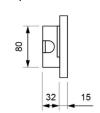
Dimensions

Surface mounting

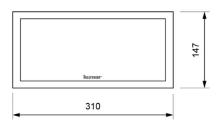


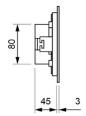






Flush mounting (cut: 292 x 130 mm)





Orientation capacity

Unique performance on the market due to the ability to direct the light beam at 7 angles $(0^{\circ} - 15^{\circ} - 30^{\circ} - 45^{\circ} - 60^{\circ} - 75^{\circ} - 90^{\circ})$ as long as the emergency luminaire is not recessed or flushed.















DATA SHEET. Model: TL-150P-3 _ Rev. 01 (March 2024)



